Heijmans annual results 2017

23 FEBRUARY 2018





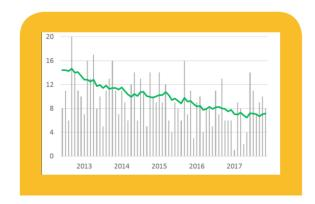
Heijmans annual results 2017: sound basis for continued recovery

TON HILLEN, CEO HEIJMANS N.V.

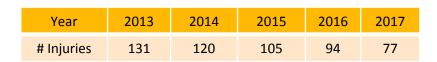
Safety

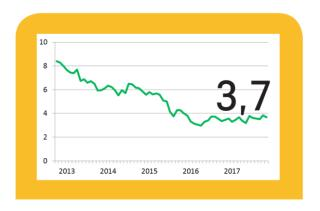


Trend number of lost-time injuries (incl. subcontracting and restricted workday cases)
Trend IF figure (own staff incl. hirers)
Period 2013 - 2017



Number of Injuries





Injury Frequency (IF*)

*IF= Injury Frequency (number of lost-time injuries in the last 12 months / number of days worked in the last 12 months * 1.000.000 (Target: IF < 1)

Recap 2017

Focus, Discipline, Excellence

- Transformation into Dutch company, divestment foreign operations
- High-risk projects under control
- Tightened commercial focus
- De-risking of the company, especially Infra:
 improved balance in revenues between large integrated projects on the one hand and regional projects, maintenance, asset management and specialist projects on the other
- Reduction cost structure
- Core values programme 'I!' (Dutch: 'IK!')



Progress high-risk projects

N23: work on schedule

opening December 2018, official delivery March 2019

Drachtsterweg: opened for traffic (delivery documentation ready 1 April 2018)

• RIVM: decision to transfer Heijmans interest in consortium to Strukton:

one-off loss €3,5 mln

Wilhelmina lock project: pending definitive verdict and agreement on cost allocation

interim ruling of the Arbitration board for the building industry

indicates that neither the Province of Noord-Holland nor Heijmans

could have foreseen the cause of the problem with the lock's design

5



Highlights annual results

- In 2017, Heijmans was transformed into a purely Dutch company with a focus on its core competencies in property development, residential building, non-residential and infrastructure
- Underlying EBITDA Netherlands €30 mln (2016: €73 mln negative)
- Total number of homes sold 2,192 (2016: 1,962), of which 1,394 were sold to private buyers (2016: 1,019)
- Continuing strong growth in revenue and result Property Development, stable development
 Residential Building
- Infra from severely loss-making to profitable operation, lagging performance Non-Residential
- Net profit (incl. €29 mln foreign operations) to €20 mln in 2017 (2016: net loss of €110 mln)
- Solvency ratio 27%, net cash position year-end €14 mln (2016: net debt €100 mln)



Key figures

Key figures *

x 1 € million	H2 2017	H2 2016	2017	2016
Revenues Netherlands	756	665	1.402	1.370
Underlying EBITDA Netherlands **	21	-64	30	-73
Result after tax	0	-98	20	-110
Earnings per share (in €)	0,00	-4,59	0,91	-5,16
Order book Netherlands	1.898	1.863	1.898	1.863
Net debt	-14	100	-14	100
Number of FTE Netherlands	4.442	4.597	4.442	4.597

^{*} Unless otherwise noted, the key figures are presented for all operations. In the consolidated income statement (see attached sheets) the results of the continued and discontinued operartions are shown separately.

^{**} underlying EBITDA is the operating result before depreciation corrected for operating result joint ventures, write down on property assets, restructuring costs, book result on sale of subsidiaries and other extraordinary items.

Development per sector

Property development: excellent performance, driver for growth

Property development

x € 1 million	H2 2017	H1 2017	2017	2016
Revenues	205	186	391	332
Underlying EBITDA	12	8	20	15
Underlying EBITDA margin	5,9%	4,3%	5,1%	4,5%
Order book	420	305	420	311

- Strong growth revenue and performance continues, good prospects for 2018: revenue +18%, underlying EBITDA +33%, number of homes sold +12% average sales price (incl. transaction costs, excl. VAT) of homes sold to private buyers +24% orderbook + 35%
- Combination of inner-city area development and development of suburban areas
- Slight decrease of investment commitments



Residential: controlled development

Residential

x € 1 million	H2 2017	H1 2017	2017	2016
Revenues	158	139	297	296
Underlying EBITDA	3	2	5	4
Underlying EBITDA margin	1,9%	1,4%	1,7%	1,4%
Order book	435	342	435	327

- Revenue and underlying EBITDA at comparable level
- Strong turnaround in the market, pressure on availability of subcontractors and procurement prices
- Focus on controlled growth and quality, execution partner for Property Developent projects, combined with own acquisition
- Focus on standardised products: Heijmans Huismerk and Heijmans Wenswonen (550 in 2017, 1.000 expected in 2018), Heijmans ONE (135 since 2016)
- Growing demand renovation and sustainability, revenue at present € 50 mln



Non-residential: lagging results

Non-residential

x € 1 million	H2 2017	H1 2017	2017	2016
Revenues	122	118	240	315
Underlying EBITDA	-5	-1	-6	-14
Underlying EBITDA margin	-4,1%	-0,8%	-2,5%	-4,4%
Order book	589	756	589	758

- Revenue further declined in 2017, underlying EBITDA negative
- Selective acquisition policy for new-build projects,
- · Selective acquisition of new-build projects, insufficient coverage overhead
- Withdrawal RIVM project
- No further downscaling: new business opportunities expected in near future
- Maintenance activities (Services): decent performance, revenue of €171 mln
- Data-driven concepts: BeSense implementation at ten clients, several advanced leads



Infra: strong recovery

Infra

x € 1 million	H2 2017	H1 2017	2017	2016
Revenues Underlying EBITDA	379 15	301 1	680 16	621 -73
Underlying EBITDA margin	4,0%	0,3%	2,4%	-11,8%
Order book	814	987	814	730

- Revenue increased, strong improvement underlying EBITDA
- Measures taken have proved to be effective: agreement on a numer of high-risk projects, tightened focus, organisational improvements, appointment CRO, reduction of cost structure, improved balance in types of projects
- N23: controlled realisation and good progress towards opening in 2018
- A9: availability planned for end June 2018
- Wilhelmina lock project: pending final verdict



Financial



Recovery according to plan

- Divestments foreign operations resulting in net debt impact of €97 mln, total net debt improved with €114 mln to €14 mln 'net cash'
- Improved capital ratios: balance sheet downsized, capital base strengthened, improved debt position
- Steady working capital development and good progress in de-risking
- Solvency ratio year-end 2017: 27%
- Early reduction of credit facility to €156 mln (FY 2016: €256 mln),
 on track towards further reduction to €122 mln as per 30-6-2019
- Throughout the year Heijmans operated well within the parameters of the agreed covenants
- Regular covenants will once again be in effect from 2018 onwards:
 Heijmans would already have been compliant with these covenants in Q4

Strategy and outlook

Focus, Discipline, Excellence

Core company in order - measures and actions taken:

- Sustainable recovery of the company and its profitability
- Debt reduction, structural strengthening of capital ratios
- Selective acquisition based on core competences / derisking: improved balance in overall revenue mix
- Clear focus on further improvement tendermanagement process and project control: improve predictability of projects
- Expansion project coordination role, development of multi-year client relationships via services, management and maintenance
- Focused development of know-how/technology/products, in line with core business and in cooperation with clients
- Optimised cost structure in line with adjusted scope and strategy
- Internal programmes with focus on company culture, core values, safety



Strategy towards 2023

Setting our sights on the future – making Heijmans future-proof: development of a strategic agenda towards 2023

- 'Core company in order' remains priority: following up on 'Focus, Discipline, Excellence' strategy as the foundation of the company processmanagement, quality of the organisation, safety, reduction of failure costs: **improving continuously**
- Focused development in the field of digitisation, smart solutions and innovative production technology: making our operations smarter
- Commitment to making the built environment more sustainable, integrated approach of area development, with focus on energy, materials and available space: **sustainability**





Next steps – strategic choices

- Two-person Executive Board and Group council
- Non-residential and Residential Building under centralised management,
 effective 1 January 2018: integrated cooperation and know-how, market opportunities in
 the field of multi-functional, high rise inner-city (residential) building
- Fewer PPP-contracts tendered: PPP department incorporated within business segments
- Centralised risk management: Chief Risk Officer at group level
- Strengthening of Human Resources Management, specific attention to company culture and talent development

Outlook

- 2017 transitional year, repositioning of the Dutch core business:
 - > Solid progress on all fronts: profit recovery, debt reduction, derisking
 - Reduction impact of specific high-risk projects progressing well, withdrawal from RIVM-project is major step
- Order book year-end 2017 at similar level as year-end 2016: €1.9 billion order book well filled and of good quality
- Key goal for 2018 remains continued recovery in profitability

ໂາຍເງືmans

Disclaimer

This presentation has been prepared by and is the responsibility of Heijmans N.V. This presentation is being supplied to you solely for your information and use at the presentation which will be or was held on February 23, 2018. The information may not be further distributed or passed on to other people or published or reproduced in whole or in part. The information may be subject to updating, completion, revision and amendment and such information may change materially.

This presentation contains certain forward-looking statements relating to the business, financial performance and results of the Heijmans N.V. and the industry in which it operates. These statements are based on Heijmans N.V.'s and its management's current plans, estimates and projections, as well as its expectations of external conditions and events. In particular the words "expect", "anticipate", "predict", "estimate", "project", "plan", "may", "should", "would", "will", "intend", "believe" and similar expressions are intended to identify forward-looking statements. Forward-looking statements are statements of future expectations that are based on current expectations and assumptions and involve known and unknown risks and uncertainties that could cause actual results, performance or events to differ materially from those expressed or implied in these statements. Neither Heijmans N.V. nor any of its subsidiaries undertake any obligation to publicly update or revise any forward-looking statement as a result of new information, future events or other information.

No representation or warranty, express or implied, is or will be made by Heijmans N.V., its advisors or any other person as to the accuracy, completeness or fairness of the information or opinions contained in the presentation and any reliance you place on them will be at your sole risk. Without prejudice to the foregoing, neither Heijmans N.V., its associates, its advisors, nor its representatives accept any liability whatsoever for any loss howsoever arising, directly or indirectly, from the use of this presentation or its contents or otherwise arising in connection with this presentation. The presentation does not constitute or form part of, and should not be constructed as, an offer or invitation to subscribe for or purchase any securities.







